



Powerful Software
Outstanding Support
Complete Range of PLCs

UNISTREAM°
VISION°
SAMBA°
JAZZ°& M91™







Powerful Software

Single, intuitive, feature-rich programming environment & utilities suite

Unitronics provides a powerful solution; our software is more than a match for any requirement. Hardware configuration, HMI design and communications are all programmed in an single, intuitive software environment, which includes a extensive utilities suite with DataExport, Remote Access and more. This all-in-one approach reduces the time and effort needed to program a unit. Not only is our software user-friendly, all of Unitronics software and utilities are provided at no extra cost.

Outstanding Support

Expert support without fees or tiers

"The support, both via telephone, email and the Unitronics forum, is among the best in the industry" says Jose Padro, President of Alpha Systems, Inc. Unitronics offers best-of-breed technical support to every user without added fees, tiers, or hoops to jump through. Every question we receive is answered by an experienced member of our support team. The same team of experts is available at every step of the project for continuous coverage.

Complete Range of PLCs

A range of product lines to match your exact requirements

With 25 years of experience in automation, Unitronics has established several PLC lines with options to meet a diverse range of requirements. Our R&D strategy is to stay close to the market; we listen to our customer's current needs and future plans and develop new solutions accordingly. This strategy enables us to offer simple, tried-and-true solutions alongside cutting edge innovations.

UniStream Series Modular All-in-One4 UniLogic® - All-in-One Software6 UniStream® Panels8 I/O & COM Modules for UniStream®......9 VisiLogic™ - All-in-One software......10 Vision Series Software Utilities......11 Vision 1210 / 1040......12 Vision 700......14 Vision 570J / 570 / 560......16 Vision 430......18 Vision 350J / 350......20 Vision 130J / 130......22 Vision 120......24 Vision 200.......25 Samba™......26 Samba Series Jazz®28 Jazz & M91 Series I/O & COM Modules32 Unitronics Industrial Automation Solution......34

Table of Contents

Page



Modular All-in-One

All-in-One, simple configuration—saves on cabinet space and wiring costs

The UniStream® platform comprises of a versatile and powerful CPU, a variety of elegant HMI touch-panels, I/O modules and communication modules that are very easy to install and require minimal wiring.






I/O or Communication modules: Simply snap to the back of the HMI panel—no need to move any of the neighboring units.

Use "Wide" I/O modules for a denser I/O arrangement (their model numbers include a "W").







Slim I/O



Wide I/O

COM module

Integrate third-party devices via EtherNet/IP™, CANbus or RS232/485 using MODBUS

Use the UniLogic® Message Composer to adapt UniStream

or CANopen.

to any protocol.

Audio Out

microSD

USB

2xUSB (Host)

2x Ethernet

(for daisy-chaining)

USB (Programming)

Remote Access

Access your PLC from anywhere at anytime



UniLogic® Top Features

UniLogic® Studio provides a unified environment for hardware and communication configuration, Ladder, and HMI applications.

All-in-One ...

Ladder, HMI & Web Server, Hardware & Communications, Data Trends & Recipes, Alarms and more

Build-it-Once ... Reuse Library: Functions, HMI & Webpages

Context-sensitive ...
Toolbox for Ladder, HMI
& Web Elements

Power from C ...Structs & C Functions

New!

- -SQL
- Custom Controls
- HMI to Web Page





All-in-One Ergonomic Design - Everything is Visible

The Solution Explorer shows it all: Hardware Configuration, Ladder functions, HMI and Webserver screens, Actions, Data Tables, Data Samplers, Communication protocols, SMS, and emails. Context-sensitive toolboxes display only relevant options and functions.



You create Structs - groups of data tags of different types organized into a single, logical unit - and reuse them across programs, especially with UDFBs (User Defined Function Blocks). UniLogic's built-in Structs enable you to configure and control hardware and complex functions such as Communications and PID.



Speed Ladder Programming - plus "C" Power

Build your Ladder: drag & drop elements that snap into place, error-free. Use the built-in C Function editor to write C functions. UniLogic means you 'write-it-once': create code to use, reuse, and export across projects.

Create UDFBs (User Defined Function Blocks) - self-contained functions for tasks such as oven control



Power Data Tools - Data Sampler, Data Tables, Recipes, *SQL

Data Samplers record dynamic application data, such as output values, at fixed intervals into files and display it as Trend graphs on the HMI.

Data Tables organize and manipulate data via Ladder, create data logs, implement Recipes, import/export values from/to Excel, allow users to enter/edit data into Data Tables via HMI panel, and more.

NEW SQL Connector: Access SQL databases, run Queries, connect Data Tables to SQL.



Web Server: Web pages - No HMTL required

Design elegant web pages via a drag & drop interface, identical to the HMI editor. A rich graphic library is at your disposal.

The Web toolbox offers user controls and widgets, enabling the end user to view and enter application data via any web browser.



Design Beautiful HMI Displays -Stream Video, Audio, PDF

UniLogic's extensive free graphics library and HMI widgets enable you to be a graphic artist. The simple HMI editor supports layers, image transparency, overlap, and rotation. The Toolbox offers drag & drop widgets: Video and Audio players, Data Tables, complex Trend graphs and gauges for the display of run - time values, and more.

New Custom Controls: design controls, store in Library - reuse anywhere!



Build-it-Once, then Reuse - the Ultimate Time Saver

Add your UDFBs, HMI screens, Custom Controls and Web Pages to the Library. Then, drag & drop them where you need them - UniLogic takes care of the tags. You can import your Library into any project, and share it with others.



Languages - from Italian to Chinese at the touch of a button

UniLogic supports any language that you can type - including Asian languages such as Chinese, Japanese, and Korean. You simply enter translated text into the Language Table Translation. Instantly switch HMI language via user actions or program events.



Built-in Alarms - Easily Boost Application Safety

Compliant with ISA 18.2 standard guidelines for Alarm Management systems in the process industries. Intuitive features allow operators to detect Alarms, analyze them, and take action. Export your Alarm Log via FTP, send it via email, or copy it directly from the controller via a DOK. Alarms feature full multi-language support.



Communications - Configuration not Programming

Incredibly fast, easy to configure and implement, UniStream data communications function independently of Ladder. A single PLC can contain multiple slave definitions - and multiple master definitions. Communicate with any device via plug-and-play for protocols such as MODBUS, CANopen, SNMP, and EtherNet/IP. Use Message Composer for data communications with devices such as frequency converters and bar-code readers via any Ethernet, CANbus or serial 3rd -party protocol. UniStream also supports CAN Layer 2, FTP Client/Server, SMS, email, and communications via GSM/GPRS modern.

Remotely Access your UniStream via VNC from PC, cellphone, or tablet. Plus, the built-in Web Server enables secure remote monitoring and data editing.

Completely modular in architecture, UniStream® enables you to create a compact control device that comprises the optimal configuration for your specific application.



	0					
	CPU + 7" HMI Panel	CPU + 10.4" HMI Panel	CPU + 15.6 " HMI Panel			
Part Number	USC-P-B10 and USP-070-B08/ USP-070-B10	USC-P-B10 and USP-104-B10/USP-104-M10	USC-P-B10 and USP-156-B10			
Number of I/Os per CPU (On board, local and remote)		Up to 2,048				
On board Uni-I/O™ or Uni-COM Modules (All-in-one configuration)	Snap up to 3 slim or 2 wide modules ¹	Snap up to 5 slim or	r 3 wide modules ¹			
Local Uni-I/O™ Expansion	Use Local Expansion Ad	dapters to add up to 80 slim modules or	50 wide modules ¹			
Remote I/O Expansion	Use EX-RC1 a	adapters to further extend the number of	I/Os (4)			
Bit Operation		0.13 μs				
Ladder Memory		1 MB				
External Memory		microSD and USB Flash drive				
Video	Sho	ow MPEG-4 videos on the HMI screen				
Audio	Play MP3 audio files vi	a internal speaker or external speakers v	ia audio-out jack			
Power Supply		12/24VDC				
Backup Battery	CR2032 Back	k-up RTC values, system data and retaine	ed tags			
Communication						
Ports	2 USB hos	2 Ethernet • 1 RS485 • 1 CANbus it ports • 1 USB device port for programr	ning			
Protocols		™, CANopen, SNMP, FTP, BACnet(²), RTS S), KNX, Message Composer for 3 rd part				
HMI Panel						
Туре		TFT, LCD, HMI Panel				
Size	7"	10.4"	15.6"			
Touch screen	Resistive Analog	USP-104-B10:Resistive Analog USP-104-M10: Capacitive multi-touch, 5-fingers	Resistive Analog			
Resolution	800x480 (WVGA)	800x600 (SVGA)	1366x768			
Viewing Area Height x Width (mm)	USP-070-B08: 152.4 x 91.44 USP-070-B10: 154.08 x 85.92	211.2 x 158.4	344.23 x 193.53			
Colors	65,536 (1	6bit)	16M (24bit)			
Display Backlight Illumination		White LED				
Environment						
Protection	IP66, II	P65 and NEMA4X when panel-mounted (3)			
Operating Temperature	-20°C to 55°C (-4	1°F to 131°F)	0°C to 50°C (32°F to 122°F)			

Local Expansion Adapters

Ecour Expansion ridaptors	
UAG-XK125	Short Range Kit, 125 cm
UAG-XKP125	Short Range + embedded Power Supply Kit, 125 cm
UAG-XK300	Short Range Kit, 300 cm
UAG-XKP300	Short Range Kit + embedded Power Supply, 300 cm
UAG-XKPLXXXX	Long Range + embedded Power Supply, lengths: 600, 1200, 1500, 2000, 3000cm


Uni-COM™ Communication Modules

UAC-01RS2	1x RS232
UAC-02RS2	2x RS232
UAC-02RSC	1x RS232 port and 1x RS485 port

⁽¹⁾ Uni-I/O™ module series are "Slim" & "Wide". "Wide" I/O modules offer a denser I/O arrangement; their model numbers comprise a "W". In width, one "Wide" module = 1.5 "slim" module.

Expandability On-Board, Local, & Remote I/Os

Select the perfect combination of Uni-I/O™ modules and configure them to fit your application. Snap up to 5 modules on a 10.4" or 15.6" HMI panel, up to 3 on a 7" panel. Expand further either locally or remotely.



				Inputs		Ou	tputs			
	Articles Number	Digital (Isolated)	HSC/Shaft- encoder ⁴	Analog	Temperature Measurement	Transistor ⁵ (Isolated)	PWM/ HSO ⁵	Relay	Analog	
	UID-1600	16 Sink/Source	_	_	_	_	_	_	_	
	UID-0808T	8 Sink/Source	_	_	_	8 Source(pnp)	_	_	_	
	UID-W1616T ³	16 Sink/Source	_	_	_	16 Source(pnp)	_	_		
Digital	UID-0808THS ¹	8 Sink/Source	2 250kHz 32-bit	_	_	8 Source(pnp)	2 ² 250kHz 2 3kHz	_		
	UID-0016T	_	_	_	_	16 Source(pnp)	_	_	_	
	UID-0808R	8 Sink/Source	_	_	_	_	_	8	_	
	UID-W1616R ³	16 Sink/Source	_	_	_	_	_	16	_	
	UID-0016R	_	_			_	_	16		
	UIA-0006	_	_	_	_	l	_	<u> </u>	6 0-10V 14-bit ±10V 13-bit+sign 0-20mA, 4-20mA 13-bit	
Analog and Temperature	UIA-0402N —		_	4 0-10V, 0-20mA, 4-20mA 13-bit	_	_	_		2 0-10V 14-bit ±10V 13-bit+sign 0-20mA, 4-20mA 13-bit	
	UIA-0800N	_	_	8 0-10V, 0-20mA, 4-20mA 13-bit	_	_	_	_	_	
	UIS-04PTN	_	_	_	4 PT100/NI100/NI120	_	_	_	_	
	UIS-04PTKN	_	_	_	4 PT1000/NI1000/NI1200	_	_	_	_	
	UIS-08TC	_	_	_	8 Thermocouple	_	_	_	_	
Digital/Apples	UIS-WCB1 ^{1,3}	10 Sink/Source	2 10kHz 32bit	2 (Isolated) 0-10V, 0-20mA, 4-20mA 14-bit	2 (Isolated) Thermocouple, PT100/NI100/NI120	2 ⁶ Sink (npn)	2 250kHz	8	2 0-10V 14-bit ±10V 13-bit+sign 0-20mA, 4-20mA 13-bit	
Digital/Analog	UIS-WCB2 ^{1,3}	10 Sink/Source	2 10kHz 32bit	2 (Isolated) 0-10V, 0-20mA, 4-20mA 14-bit	2 (Isolated) Thermocouple, PT100/NI100/NI120	8 Source (pnp) 2 ⁶ Sink(npn)	2 250kHz (Sink outputs only)	_	2 0-10V 14-bit ±10V 13-bit+sign 0-20mA,4-20mA 13-bit	

		dule		two	high	spee	d blo	ocks	that		h be	igne	ed e	ith

2. 2 outputs are high-speed, up to 250KHz: function as normal or high-speed

Note that the high-speed inputs are included in the total number of digital inputs.
 Note that the high-speed outputs are included in the total number of digital outputs.

UAP-24V24W 24W 24V 1A UAP-24V60W 60W 24V 2.5A 96W 24V 4A

DIN Rail Power Supplies

UAP-24V96W

Modems

GSM-KIT-17J-3G

Cinterion GPRS modem, EHS6T, 3G

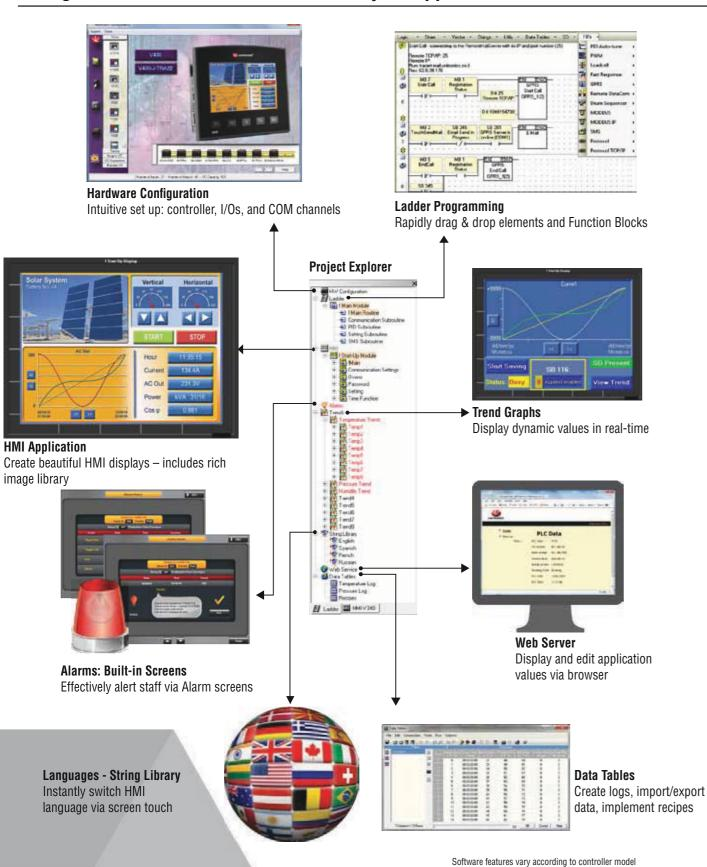
⁽²⁾ Using a gateway module: GW-BAC1

⁽³⁾ UniStream complies with IP66 and NEMA4X only with the audio seal installed, please refer to the installation guide of the HMI panel for information.

^{8 (4)} EX-RC1: via CANbus, integrate standard Unitronics' I/O modules at distances of up to 1000m. Refer to website for more information.

Powerful Software – included with your All-in-One package

A single, intuitive environment for all of your application needs



Smart Utilities – Remote Access, Efficient Data Management and more

Utility Name	Function	Key Features	Targeted Users
Remote Access	View and control a PLC directly from PC, via local or remote connection	View an HMI panel: use the PC keyboard + mouse to run the HMI application Operand and Data Table values: view values during runtime, import and export values to/ from Excel/.csv files	Operators requiring Remote Access System integrators: remote debugging, troubleshooting, fault-finding
Remote Operator	Simultaneously view and operate the HMI panels of multiple PLCs in multiple locations	Easily place HMI panels side-by-side to monitor distributed systems or applications in several locations Run the HMI applications via PC keyboard + mouse	Control room operators Installation managers
DataXport	Create Data Logs from Data Tables and operand values in PLCs	Harvest data from multiple PLCs - on demand or according to time/date Export the data to Excel/CSV files Automatically email files	Data analystsPlant managersProcess engineers
UniDownload Designer	Create compressed VisiLogic / U90Ladder applications(.udc files) for secure installation in local or remote PLCs	Prevent end-users from uploading and opening the application Include an OS to be installed at download Set a Download channel, restrict end-user actions after installation and more	OEMs / System Integrators can: Protect source code Enable customers to install an application without using VisiLogic or U90Ladder
Download Manager & UniDownloader	Securely install .udc applications in local or remote PLCs	Download Manager: installs the same application in multiple PLCs UniDownloader: installs an application in a single PLC	OEMs / System Integrators in installations with high security requirements
SD Card Suite	Remotely access and manage SD cards and their data	Browse a remote PLC's SD card Read/write data, including Data Table files View SD card contents - Trends, logs, alarm history, data tables - export to Excel	Data analystsPlant managersProcess engineers
UniVision Licensing	Safeguard your PLC application security	Embeds unique licenses in the PLC, which enables application to run only on a licensed PLC Option to activate or deactivate different sections of your application Prevents theft of applications	System integratorsOEMs
UniOPC Server	Exchange data between Unitronics PLCs and OPC-supported software	Create channel to connect PLCs to SCADA systems, such as plant control rooms Compliant with the OPC foundation standards	Control room operators
UniDDE	Exchange data with Windows based applications	Enables data exchange between Unitronics PLC's and software that supports Microsoft's Dynamic Data Exchange protocols, like Excel	Control rooms operators
Programming tools for developers	Easily implement communication between PLC & PC applications	Using ActiveX & .NET communication drivers	Developers

13

VISION 1210™/1040™

Features:

HMI

- Up to 1024 user-designed screens
- 1500 images per application
- HMI graphs color-code Trends
- Built-in alarm screens
- · Text String Library easy localization
- Memory and communication monitoring via HMI - No PC needed

PLC

- I/O options include high-speed, temperature & weight measurement
- Auto-tune PID, up to 24 independent loops
- Recipe programs and datalogging via Data Tables
- Micro SD card log, backup, clone & more
- Date & Time-based control

Communication

- TCP/IP via Ethernet
- Web server: Use built-in HTML pages or design complex pages to view and edit PLC data via the Internet
- Send e-mail function
- SMS messaging
- GPRS/GSM
- · Remote Access utilities
- MODBUS protocol support
- BACnet, KNX, M-bus via 3rd-party converter
- CANbus: CANopen, UniCAN, SAE J1939 and more
- DF1 Slave
- SNMP agent V1
- FB Protocol Utility: enables serial or TCP/IP communications with 3rd-party device; barcode readers, frequency converters, etc.
- Ports: supplied with 2 isolated RS232/RS485, 1 CANbus, 1 USB programming port; 1 port may be added for serial/Ethernet



Advanced PLC from the back-big &

high resolution color touchscreen from

the front, 12.1"/10.4". Snap-in I/Os for

an All-in-One, expands up to 1000 I/Os



l've not yet encountered a job that a Unitronics PLC was unable to cover.

Timothy Moulder, Engineer at Black & Decker



Snap-in I/O

Plug a Snap-in module directly into the back of a Vision PLC.

Compatible with all V200, V500, V1040 and V1210 Vision series models.

	V1040	V1210
Article Number	V1040-T20B	V1210-T20BJ
I/O Options	'	
Snap-in I/O Modules	Plug these modules directly into the back of the Vision unit to c Digital, Analog and Temperature Measurement. Outputs	create a self-contained PLC with up to 62 I/Os. Inputs may include may include Transistor, Relay or Analog (sold separately).
I/O Expansion	Local or Remote I/Os may be added via expansion port or via	CANbus. Expand up to 1000 I/Os (See I/O Expansion Modules- page 28).
Program		
Application Memory	Application Logic: 2MB •	Images: 40MB • Fonts: 1MB
Scan Time	9µsec per 1K of	typical application
Memory Operands	8192 coils, 4096 registers, 512 long integers (32 bit), 256 double Additional non-retainable operands: 1024 X-bits, 51	words (32 bit unsigned), 64 floats, 384 timers (32 bit), 32 counters 2 X-integers, 256 X-long integers, 64 X-double words
Data Tables	120K dynamic RAM data (recipe parame	eters, datalogs, etc.), up to 256K fixed data
SD Card (Micro)	Store datalogs, Alarm History, Data Tables, Trend data,	export to Excel • Back up Ladder, HMI & OS, clone PLCs
USB	1 USB programı	ming port (Mini-B)
Enhanced Features	Trends: graph any value and display on HMI • Built-in Alarm ma	nagement system • String Library: instantly switch HMI language
Operator Panel		
Туре	TFI	T LCD
Display Backlight Illumination	Whi	te LED
Colors	65,536 colors, 16-bit resolution • Brightn	ess - Adjustable via touchscreen or software
Display Resolution & Size	800 x 600 pixels (SVGA), 10.4"	800 x 600 pixels (SVGA), 12.1"
Touchscreen	Resistiv	/e, Analog
Keys	9 programmable function keys	Virtual Keyboard
General		
Power Supply	12/2	24VDC
Battery	7 years typical at 25°C, battery back	k-up for all memory sections and RTC
Clock	Real-time clock fun	ctions (date and time)
Environment	IP65/NEMA4X (when panel mounted)	IP66/IP65/NEMA4X (when panel mounted)
Standard	CE Many of our products are also UL Class 1 Div	E, UL 2 and GOST certified - please contact Unitronics

VISION 700™

Features:

HMI

- Up to 1024 user-designed screens
- 1500 images per application
- HMI graphs color-code Trends
- Built-in alarm screens
- · Text String Library easy localization
- Memory and communication monitoring via HMI - No PC needed

PLC

- I/O options include high-speed, temperature & weight measurement
- Auto-tune PID, up to 24 independent loops
- Recipe programs and datalogging via Data Tables
- SD card log, backup, clone & more
- Date & Time-based control

Communication

- TCP/IP via Ethernet
- Web server: Use built-in HTML pages or design complex pages to view and edit PLC data via the Internet
- Send e-mail function
- · SMS messaging
- GPRS/GSM
- · Remote Access utilities
- MODBUS protocol support
- BACnet, KNX, M-bus via 3rd-party converter
- CANbus: CANopen, UniCAN, SAE J1939, and more
- DF1 Slave
- SNMP Agent V1
- FB Protocol Utility: enables serial or TCP/IP communications with 3rd-party device; barcode readers, frequency converters, etc.
- Ports: supplied with mini-USB programming port, 1 RS232/RS485 and 1 Ethernet port. 1 ports may be added: 1 Serial/Ethernet/Profibus or 1 CANbus



Vision700™ built-in Ethernet port supports 8 sockets – seamless, simultaneous communication with 8 different devices.



V700





Reliability, ease of use, connectivity and competitive prices are Unitronics' main strengths.

Mr. Andrea Della Bosca, EV srl

	V700
Article Number	V700-T20BJ
I/O Options	
Snap-in I/O Modules	Plug these modules directly into the back of the Vision unit to create a self-contained PLC with up to 62 I/Os. Inputs may include Digital, Analog, and Temperature measurement. Outputs may include Transistor, Relay, or Analog (sold separately).
I/O Expansion	Local or Remote I/Os may be added via expansion port or via CANbus (See I/O Expansion Modules- page 28)
Program	
Application Memory	Application Logic: 2MB • Images: 40MB • Fonts: 1MB
Scan Time	9µsec per 1K of typical application
Memory Operands	8192 coils, 4096 registers, 512 long integers (32-bit), 256 double words (32-bit unsigned), 64 floats, 384 timers (32-bit), 32 counters. Additional non-retainable operands: 1024 X-bits, 512 X-integers, 256 X-long integers, 64 X-double words
Data Tables	120K dynamic RAM data (recipe parameters, datalogs, etc.), up to 256K fixed data
SD Card	Store datalogs, Alarm History, Data Tables, Trend data, export to Excel • Back up Ladder, HMI & OS, clone PLCs
Enhanced Features	Trends: graph any value and display on HMI • Built-in Alarm management system • String Library: instantly switch HMI language
Operator Panel	
Туре	TFT LCD
Display Backlight Illumination	White LED
Colors	65,536 colors, 16 bit resolution • Brightness - Adjustable via touchscreen or software
Display Resolution & Size	800 x 480 pixels, 7"
Touchscreen	Resistive, Analog
Keys	Virtual Keyboard
General	
Power Supply	12/24VDC
Battery	7 years typical at 25°C, battery back-up for all memory sections and RTC
Clock	Real-time clock functions (date and time)
Environment	IP66/IP65/NEMA4X (when panel mounted)
Standard	CE, UL Many of our products are also UL Class 1 Div 2 and GOST certified - please contact Unitronics

VISION 570[™]/560[™]

Advanced PLC from the back-big & high resolution color 5.7" touchscreen from the front. Snap-in I/Os for an All-in-One, expands up to 1000 I/Os

Features:

HMI

- Up to 1024 user-designed screens
- 1000 images per application
- HMI graphs color-code Trends
- Built-in alarm screens
- · Text String Library easy localization
- · Memory and communication monitoring via HMI -

PLC

- I/O options include high-speed, temperature & weight measurement
- Auto-tune PID, up to 24 independent loops
- Recipe programs and datalogging via Data Tables
- SD card log, backup, clone & more
- Date & Time-based control

Communication

- TCP/IP via Ethernet
- · Web server: Use built-in HTML pages, or design complex pages to view and edit PLC data via the Internet
- Send e-mail function
- · SMS messaging
- GPRS/GSM
- · Remote Access utilities
- MODBUS protocol support
- BACnet, KNX, M-bus via 3rd-party converter
- CANbus: CANopen, UniCAN, SAE J1939 and more
- DF1 Slave
- SNMP Agent V1
- FB Protocol Utility: enables serial or TCP/IP communications with 3rd-party device; barcode readers, frequency converters, etc.
- Ports: supplied with 2 isolated RS232/RS485 and 1 CANbus; In Vision570: 1 USB programming port; 1 port may be added for serial/Ethernet





V570-J Flat Panel





V570 Classic Panel

For a first time user, I had a great experience. I look forward to incorporating this brand of product on future jobs.

Jeremy Charles Keene, Controls Manager at General Broach Company







V560

	V5	70	V560						
Article Number	V570-57-T20B	V570-57-T20B-J	V560-T25B*						
I/O Options									
Snap-in I/O Modules	Inputs r	Plug these modules directly into the back of the Vision unit to create a self-contained PLC with up to 62 I/Os. Inputs may include Digital, Analog, and Temperature measurement. Outputs may include Transistor, Relay, or Analog (sold separately).							
I/O Expansion	Local or Remote I/Os may be added v	via expansion port or via CANbus. Expand	l up to 1000 I/Os (See I/O Expansion Modules- page 28)						
Program									
Application Memory	A	Application Logic: 2MB • Images: 16MB •	Fonts: 1MB						
Scan Time		9µsec per 1K of typical applicati	on						
Memory Operands	8192 coils, 4096 registers, 512 lon 32 counters. Additional non-retain	g integers (32-bit), 256 double words (3 nable operands: 1024 X-bits, 512 X-integ	2-bit unsigned), 64 floats, 384 timers (32-bit), ers, 256 X-long integers, 64 X-double words						
Data Tables	120K dynamic I	RAM data (recipe parameters, datalogs, e	etc.), up to 256K fixed data						
SD Card	Store datalogs, Alarm History,	Data Tables, Trend data, export to Excel	• Back up Ladder, HMI & OS, clone PLCs						
Enhanced Features	Trends: graph any value and display or	n HMI • Built-in Alarm management syste	m • String Library: instantly switch HMI language						
Operator Panel									
Туре		TFT LCD							
Display Backlight Illumination		White LED							
Colors	65,536 colors, 10	6 bit resolution • Brightness - Adjustable	via touchscreen or software						
Display Resolution & Size		320 x 240 pixels (QVGA), 5.7'	,						
Touchscreen		Resistive, Analog							
Keys	Virtual k	Ceyboard	24 programmable keys Labeling options – function keys or customized						
General									
Power Supply		12/24VDC							
Battery	7 years typ	oical at 25°C, battery back-up for all mem	ory sections and RTC						
Clock		Real-time clock functions (date and	time)						
Environment	IP65/NEMA4X (when panel mounted)	IP66/IP65/NEMA4X (when panel mounted)	IP65/NEMA4X (when panel mounted)						
Standard	Many of our products	CE, UL s are also UL Class 1 Div 2 and GOST cer	tified - please contact Unitronics						

* Not yet UL certified

VISION 430™

Advanced PLC integrated with a 4.3" wide aspect color touchscreen. Includes an onboard I/O configuration, expand up to 512 I/Os

Features:

HMI

- 1024 user-designed screens and 1000 images per application
- HMI graphs color-code Trends
- Built-in alarm screens
- · Text String Library easy localization
- · Memory and communication monitoring via HMI -No PC needed

PLC

- I/O options include high-speed, temperature & weight measurement
- Auto-tune PID, up to 24 independent loops
- Recipe programs and datalogging via Data Tables
- Micro SD card log, backup, clone & more
- · Date & Time-based control

Communication

- TCP/IP via Ethernet
- · Web server: Use built-in HTML pages, or design complex pages to view and edit PLC data via the Internet
- Send e-mail function
- · SMS messaging
- GPRS/GSM
- · Remote Access utilities
- MODBUS protocol support
- BACnet, KNX, M-bus via 3rd-party converter
- · CANbus: CANopen, UniCAN, SAE J1939 and more
- DF1 Slave
- SNMP Agent V1
- FB Protocol Utility: enables serial or TCP/IP communications with 3rd-party device; barcode readers, frequency converters, etc.
- Ports: supplied with mini-USB programming port and 1 RS232/RS485 ; 2 ports may be added: 1 Serial/Ethernet/ Profibus and 1 CANbus



V430





The huge advantage of this PLC was that - with everything built-in-the communications and use of tags in the HMI was so simple and intuitive.

Ashley Parr, HPS

Vision430™ models - Onboard I/Os

		Inputs ¹								
Article	Summary	Digital ²	HSC/Shaft-encoder ²	Analog	Analog Temperature Measurement		PWM/HSO ³	Relay	Analog	Operating Voltage
V430-J-B1	No onboard I/Os	_	_	_	_	_	_	_	_	12/24VDC
V430-J-RH2	10 Digital, 2 D/A Inputs ¹ 6 Relay Outputs	12	3 200kHz, 32-bit	2 0-10V, 0-20mA, 4-20mA 10-bit	_	_	_	6	_	24VDC
V430-J-R34	20 Digital, 2 D/A Inputs ¹ 12 Relay Outputs	22	3 30kHz, 32-bit	2 0-10V, 0-20mA, 4-20mA 10-bit	_	_	_	12	_	24VDC
V430-J-TR34	20 Digital, 2 D/A Inputs ¹ 8 Relay, 4 High-speed Transistor Outputs	22	3 200kHz, 32-bit	2 0-10V, 0-20mA, 4-20mA 10-bit	4		4 (3 PTO) 200 kHz max	8	_	24VDC
V430-J-RH6	6 Digital, 2 D/A ¹ , 4 Analog Inputs 6 Relay Outputs	8	1 200kHz, 32-bit	2 0-10V, 0-20mA, 4-20mA and 4 0-20mA, 4-20mA 10-bit	_	_	_	6	_	24VDC
V430-J-RA22	8 Digital, 2 D/A, 2 TC/PT100/ Digital Inputs ¹ 8 Relay, 2 Analog Outputs	12	1 30kHz, 32-bit	2 0-10V, 0-20mA, 4-20mA 14-bit	2 Thermocouple, PT100	_	_	8	2 0-10V, 4 -20mA 12-bit	24VDC
V430-J-TRA22	8 Digital, 2 D/A, 2 TC/PT100/ Digital Inputs ¹ 4 Relay, 2 Analog, 4 High- Speed Transistor Outputs	12	1 200kHz, 32-bit	2 0-10V, 0-20mA, 4-20mA 14-bit	2 Thermocouple, PT100	4 npn	4 (2 PTO) 200 kHz max	4	2 0-10V, 4 -20mA 12-bit	24VDC
V430-J-T2	10 Digital, 2 D/A Inputs ¹ 12 Transistor Outputs	12	3 30kHz, 32-bit	2 0-10V, 0-20mA, 4-20mA 10-bit	_	12 pnp	7 0.5kHz	_	_	24VDC
V430-J-T38	20 Digital, 2 D/A Inputs ¹ , 16 Transistor Outputs	22	2 30kHz, 32-bit	2 0-10V, 0-20mA, 4-20mA 10-bit	_	16 pnp	7 0.5kHz	_	_	24VDC
V430-J-TA24	8 Digital, 2 D/A, 2 TC/PT100/ Digital Inputs ¹ 10 Transistor, 2 Analog Outputs	12	1 30kHz, 32-bit	2 0-10V, 0-20mA, 4-20mA 14-bit	2 Thermocouple, PT100	10 pnp	5 0.5kHz	_	2 0-10V, 4 -20mA 12-bit	24VDC

Product Details

I/O Expansion	
	Local or Remote I/Os may be added via expansion port or via CANbus. expands to 512 I/Os (See I/O Expansion Modules- page 28)
Program	
Application Memory	Application Logic: 512K • Images: 12MB • Fonts: 1MB
Scan Time	15μ sec per 1K of typical application
Memory Operands	8192 coils, 4096 registers, 512 long integers (32-bit), 256 double words (32-bit unsigned), 64 floats, 384 timers (32-bit), 32 counters Additional non-retainable operands: 1024 X-bits, 512 X-integers, 256 X-long integers, 64 X-double words
Data Tables	120K dynamic RAM data (recipe parameters, datalogs, etc.), up to 256K fixed data
SD Card (Micro)	Store datalogs, Alarm History, Data Tables, Trend data, export to Excel • Back up Ladder, HMI & OS, clone PLCs
Enhanced Features	Trends: graph any value and display on HMI • String Library: instantly switch HMI language
Operator Panel	
Туре	TFT LCD • 65,536 colors, 16-bit resolution • Brightness - Adjustable via touchscreen or software
Display	Resolution: 480x272 pixels • Size: 4.3"
Touchscreen	Resistive, Analog
Keys	5 programmable keys.
General	
Power Supply	24VDC, except for V430-J-B1, which is 12/24VDC
Battery	7 years typical at 25°C, battery back-up for all memory sections and RTC
Clock	Real-time clock functions (date and time)
Environment	IP66/IP65/NEMA4X (when panel mounted)
Standard	CE, UL Many of our products are also UL Class 1 Div 2 and GOST certified - please contact Unitronics

VISION 350™

Advanced PLC integrated with a 3.5" color touchscreen. Includes an onboard I/O configuration, expand up to 512 I/Os

Features:

HMI

- 1024 user-designed screens
- 500 images per application
- HMI graphs color-code Trends
- Built-in alarm screens
- · Text String Library easy localization
- · Memory and communication monitoring via HMI - No PC needed

PLC

- I/O options include high-speed, temperature & weight measurement
- Auto-tune PID, up to 24 independent loops
- Recipe programs and datalogging via Data Tables
- Micro SD card log, backup, clone & more
- · Date & Time-based control

Communication

- TCP/IP via Ethernet
- · Web server: Use built-in HTML pages, or design complex pages to view and edit PLC data via the Internet
- Send e-mail function
- SMS messaging
- GPRS/GSM
- · Remote Access utilities
- MODBUS protocol support
- BACnet, KNX, M-bus via 3rd-party converter
- CANbus: CANopen, UniCAN, SAE J1939 and more
- DF1 Slave
- SNMP Agent V1
- FB Protocol Utility: enables serial or TCP/IP communications with 3rd-party device; barcode readers, frequency converters, etc.
- Ports: supplied with mini-USB programming port and 1 RS232/RS485; 2 ports may be added: 1 Serial/Ethernet/ Profibus and 1 CANbus











V350 Classic Panel

Extended temperature range unit, operational temperature between -30°C to 60°C.

> Available with classic or flat panel design Extended temperature options also available for Ethernet and CANBus cards.

Classic panel p/n: V350-S-TA24, Flat panel p/n: V350-JS-TA24, CANBus p/n: V100-S-CAN, Ethernet p/n V100-S-ET2

There were significant cost savings using the Unitronics PLC.

Justin Butler,

Senior Electrical Engineer at Energy Plant Solutions

Vision350™ models - Onboard I/Os

							Outp	uts			
Ari	ticle	Summary	Digital ²	HSC/Shaft-encoder ²	Inputs ¹ Analog	Temperature Measurement	Transistor ³	PWM/HSO ³	Relay	Analog	Operating Voltage
V350-J-B1	V350-35-B1	No onboard I/Os	_	_	_	_	_	_	_	_	12/24VDC
V350-J-TR20	V350-35-TR20	10 Digital, 2 D/A Inputs ¹ 6 Relay Outputs 2 High-speed Transistor Outputs	12	3 200kHz, 32-bit	2 0-10V, 0-20mA, 4-20mA 10-bit	_	2 npn	2 (2 PTO) 200 kHz max	6	_	24VDC
V350-J-R34	V350-35-R34	20 Digital, 2 D/A Inputs ¹ 12 Relay Outputs	22	3 30kHz, 32-bit	2 0-10V, 0-20mA, 4-20mA 10-bit	_	_	_	12	_	24VDC
V350-J-TR34	V350-35-TR34	20 Digital, 2 D/A Inputs ¹ 8 Relay, 4 High-speed Transistor Outputs	22	3 200kHz, 32-bit	2 0-10V, 0-20mA, 4-20mA 10-bit	_	4 npn	4 (3 PTO) 200 kHz max	8	_	24VDC
V350-J-TR6	V350-35-TR6	6 Digital, 2 D/A 1, 4 Analog Inputs 6 Relay Outputs 2 High-speed Transistor Outputs	8	1 200kHz, 32-bit	2 0-10V, 0-20mA, 4-20mA and 4 0-20mA, 4-20mA 10-bit	_	2 npn	2 (2 PTO) 200 kHz max	6	_	24VDC
V350-J-RA22	V350-35-RA22	8 Digital, 2 D/A, 2 TC/PT100/ Digital Inputs ¹ 8 Relay, 2 Analog Outputs	12	1 30kHz, 32-bit	2 0-10V, 0-20mA, 4-20mA 14-bit	2 Thermocouple, PT100	_	_	8	2 0-10V, 4 -20mA 12-bit	24VDC
V350-J-TRA22	V350-35-TRA22	8 Digital, 2 D/A, 2 TC/PT100/ Digital Inputs ¹ 4 Relay, 2 Analog, 4 High- Speed Transistor Outputs	12	1 200kHz, 32-bit	2 0-10V, 0-20mA, 4-20mA 14-bit	2 Thermocouple, PT100	4 npn	4 (2 PTO) 200 kHz max	4	2 0-10V, 4 -20mA 12-bit	24VDC
V350-J-T2	V350-35-T2	10 Digital, 2 D/A Inputs ¹ 12 Transistor Outputs	12	3 30kHz, 32-bit	2 0-10V, 0-20mA, 4-20mA 10-bit	_	12 pnp	7 0.5kHz	_	_	24VDC
V350-J-T38	V350-35-T38	20 Digital, 2 D/A Inputs ¹ , 16 Transistor Outputs	22	2 30kHz, 32-bit	2 0-10V, 0-20mA, 4-20mA 10-bit	_	16 pnp	7 0.5kHz	_	_	24VDC
V350-J-TA24 V350-S-TA24	V350-35-TA24 V350-JS-TA24	8 Digital, 2 D/A, 2 TC/PT100/ Digital Inputs ¹ 10 Transistor, 2 Analog Outputs	12	1 30kHz, 32-bit	2 0-10V, 0-20mA, 4-20mA 14-bit	2 Thermocouple, PT100	10 pnp	5 0.5kHz	_	2 0-10V, 4 -20mA 12-bit	24VDC

Product Details

I/O Expansion	
	Local or Remote I/Os may be added via expansion port or via CANbus. Expand up to 512 I/Os (See I/O Expansion Modules- page 28)
Program	
Application Memory	Application Logic: 1MB • Images: 8MB • Fonts: 512K
Scan Time	15μ sec per 1K of typical application
Memory Operands	8192 coils, 4096 registers, 512 long integers (32-bit), 256 double words (32-bit unsigned), 64 floats, 384 timers (32-bit), 32 counters Additional non-retainable operands: 1024 X-bits, 512 X-integers, 256 X-long integers, 64 X-double words
Data Tables	120K dynamic RAM data (recipe parameters, datalogs, etc.), up to 256K fixed data
SD Card (Micro)	Store datalogs, Alarm History, Data Tables, Trend data, export to Excel • Back up Ladder, HMI & OS, clone PLCs
Enhanced Features	Trends: graph any value and display on HMI • String Library: instantly switch HMI language
Operator Panel	
Туре	TFT LCD • 65,536 colors, 16-bit resolution • Brightness - Adjustable via touchscreen or software
Display	Resolution: 320 x 240 pixels (QVGA) • Size: 3.5"
Touchscreen	Resistive, Analog
Keys	5 programmable keys. Labeling options - function keys, arrows, or customized
General	
Power Supply	24VDC, except for V350-35-B1, which is 12/24VDC
Battery	7 years typical at 25°C, battery back-up for all memory sections and RTC
Clock	Real-time clock functions (date and time)
Environment	IP66/IP65/NEMA4X (when panel mounted)
Standard	CE, UL Many of our products are also UL Class 1 Div 2 and GOST certified - please contact Unitronics

CE/UL

VISION 130™

Palm-size, powerful PLC with built-in, black & white LCD 2.4" graphic display, keypad & onboard I/O configuration, expand up to 256 I/Os

Features:

HMI

- 1024 user-designed screens
- 400 images per application
- HMI graphs color-code Trends
- Built-in alarm screens
- Text String Library easy localization
- · Memory and communication monitoring via HMI -No PC needed

PLC

- I/O options include high-speed, temperature & weight measurement
- Auto-tune PID, up to 24 independent loops
- Recipe programs and datalogging via Data Tables
- · Micro SD card log, backup, clone & more
- · Date & Time-based control

Communication

- TCP/IP via Ethernet
- · Web server: Use built-in HTML pages, or design complex pages to view and edit PLC data via the Internet
- Send e-mail function
- SMS messaging
- GPRS/GSM
- · Remote Access utilities
- MODBUS protocol support
- BACnet, KNX, M-bus via 3rd-party converter
- CANbus: CANopen, UniCAN, SAE J1939 and more
- DF1 Slave
- SNMP Agent V1
- FB Protocol Utility: enables serial or TCP/IP communications with 3rd-party device; barcode readers, frequency converters, etc.
- · Ports: supplied with 1 RS232/RS485; 2 ports may be added: 1 Serial/Ethernet/Profibus and 1 CANbus





V130-J Flat Panel





V130 Classic Panel

The perfect solution for our need, the Vision130™ is easy to program, user-friendly and backed up with responsive tech support.

> Michael Lamore, President of Barrier1

Vision130[™] models - Onboard I/Os

			Inputs ¹			Outputs				Onevetina	
Article		Summary	Digital ²	HSC/Shaft- encoder ²	Analog	Temperature Measurement	Transistor ³	PWM/HS0 ³	Relay	Analog	Operating Voltage
V130-J-B1	V130-33-B1	No onboard I/Os	_	_	_	_	_	_	_	_	12/24VDC
V130-J-TR20	V130-33-TR20	10 Digital, 2 D/A Inputs ¹ 6 Relay Outputs 2 High-speed Transistor Outputs	12	3 200kHz, 32-bit	2 0-10V, 0-20mA, 4-20mA 10-bit	_	2 npn	2 (2 PTO) 200 kHz max	6	_	24VDC
V130-J-R34	V130-33-R34	20 Digital, 2 D/A Inputs ¹ 12 Relay Outputs	22	3 30kHz, 32-bit	2 0-10V, 0-20mA, 4-20mA 10-bit	ĺ	_	_	12	_	24VDC
V130-J-TR34	V130-33-TR34	20 Digital, 2 D/A Inputs ¹ 8 Relay, 4 High-speed Transistor Outputs	22	3 200kHz, 32-bit	2 0-10V, 0-20mA, 4-20mA 10-bit	ı	4 npn	4 (3 PTO) 200 kHz max	8	_	24VDC
V130-J-TR6	V130-33-TR34	6 Digital, 2 D/A ¹ , 4 Analog Inputs 6 Relay Outputs 2 High-speed Transistor Outputs	8	1 200kHz, 32-bit	2 0-10V, 0-20mA, 4-20mA and 4 0-20mA, 4-20mA 10-bit	_	2 npn	2 (2 PTO) 200 kHz max	6	_	24VDC
V130-J-RA22	V130-33-RA22	8 Digital, 2 D/A, 2 TC/PT100/ Digital Inputs ¹ 8 Relay, 2 Analog Outputs	12	1 30kHz, 32-bit	2 0-10V, 0-20mA, 4-20mA 14-bit	2 Thermocouple, PT100	_	_	8	2 0-10V, 4 -20mA 12-bit	24VDC
V130-J-TRA22	V130-33-TRA22	8 Digital, 2 D/A, 2 PT100/TC/ Digital Inputs ¹ 4 Relay, 2 Analog, 4 High-Speed Transistor Outputs	12	1 200kHz, 32-bit	2 0-10V, 0-20mA, 4-20mA 14-bit	2 Thermocouple, PT100	4 npn	4 (2 PTO) 200 kHz max	4	2 0-10V, 4 -20mA 12-bit	24VDC
V130-J-T2	V130-33-T2	10 Digital, 2 D/A Inputs ¹ 12 Transistor Outputs	12	3 30kHz, 32-bit	2 0-10V, 0-20mA, 4-20mA 10-bit	_	12 pnp	7 0.5kHz	_	_	24VDC
V130-J-T38	V130-33-T38	20 Digital, 2 D/A Inputs ¹ , 16 Transistor Outputs	22	2 30kHz, 32-bit	2 0-10V, 0-20mA, 4-20mA 10-bit	_	16 pnp	7 0.5kHz	_	_	24VDC
V130-J-TA24	V130-33-TA24	8 Digital, 2 D/A, 2 TC/PT100/ Digital Inputs ¹ 10 Transistor, 2 Analog Outputs	12	1 30kHz, 32-bit	2 0-10V, 0-20mA, 4-20mA 14-bit	2 Thermocouple, PT100	10 pnp	5 0.5kHz	_	2 0-10V, 4 -20mA 12-bit	24VDC

Product Details

I/O Expansion	
	Local or Remote I/Os may be added via expansion port or via CANbus. Expand up to 256 I/Os (See I/O Expansion Modules- page 28)
Program	
Application Memory	Application Logic: 512K • Images: 256K • Fonts: 128K
Scan Time	20μ sec per 1K of typical application
Memory Operands	4096 coils, 2048 registers, 256 long integers (32-bit), 64 double words (32-bit unsigned), 24 floats, 192 timers (32-bit), 24 counters Additional non-retainable operands: 1024 X-bits, 512 X-integers, 256 X-long integers, 64 X-double words
Data Tables	120K dynamic RAM data (recipe parameters, datalogs, etc.), up to 256K fixed data
SD Card (Micro)	Store datalogs, Alarm History, Data Tables, Trend data, export to Excel • Back up Ladder, HMI & OS, clone PLCs
Enhanced Features	Trends: graph any value and display on HMI • Built-in Alarm management system • String Library: instantly switch HMI language
Operator Panel	
Туре	Graphic STN LCD, white LED backlight
Display	Resolution: 128 x 64 pixels • Size: 2.4"
Keys	20, including 10 user labeled keys (slide kit sold separately)
General	
Power Supply	24VDC, except for V130-33-B1, which is 12/24VDC
Battery	7 years typical at 25°C, battery back-up for all memory sections and RTC
Clock	Real-time clock functions (date and time)
Environment	IP66/IP65/NEMA4X (when panel mounted)
Standard	CE, UL
1 1	Many of our products are also UL Class 1 Div 2 and GOST certified - please contact Unitronics

VISION 120™

Full-function PLC with built-in, monochrome graphic LCD display, keypad & onboard I/O configuration, expand up to 256 I/Os

HMI

- Up to 255 user-designed screens
- · Hundreds of images per application
- HMI graphs & Trends
- · Memory and communication monitoring via HMI No PC needed

- I/O options include high-speed, temperature & weight measurement
- Auto-tune PID, up to 12 independent loops
- Recipe programs and datalogging via Data Tables
- Date & Time-based control
- 2 RS232/RS485 built-in ports

Communication

SMS messaging

- GPRS/GSM
- Remote Access utilities
- MODBUS protocol support
- BACnet, KNX, M-bus via 3rd-party converter
- CANbus: CANopen, UniCAN (in C models only)
- FB Protocol Utility: enables serial with 3rd-party device-barcode readers, frequency converters, etc.

I/O Expansion Modules

			Inputs ¹				Operating			
Article	Summary	Digital ²	HSC/Shaft-encoder ²	Analog	Temperature Measurement	Transistor ³	PWM/HSO ³	Relay	Analog	Voltage
V120-22-R1	10 Digital, 1 Analog Inputs 6 Relay Outputs	10	3 10kHz, 32-bit	1 0-10V, 0-20mA, 4-20mA 10-bit	_	_	_	6	_	12/24VDC
V120-22-R2C	10 Digital, 2 Analog Inputs 6 Relay Outputs	10	3 10kHz, 32-bit	2 0-10V, 0-20mA, 4-20mA 10-bit	_	_	_	6	_	12/24VDC
V120-22-R6C	6 Digital, 6 Analog Inputs 6 Relay Outputs	6	1 10kHz, 32-bit	2 0-10V, 0-20mA, 4-20mA and 4 0-20mA, 4-20mA 10-bit	_	_	_	6	_	24VDC
V120-22-R34	20 Digital, 2 D/A Inputs¹ 12 Relay Outputs	22	3 10kHz, 32-bit	2 0-10V, 0-20mA, 4-20mA 10-bit	_	_	_	12	_	24VDC
V120-22-T1	12 Digital Inputs 12 Transistor Outputs	12	2 10kHz, 32-bit	_	_	12 pnp		_	_	12/24VDC
V120-22-T38	22 Digital Inputs 16 Transistor Outputs	22	2 10kHz, 32-bit	_	_	16 pnp		_	_	24VDC
V120-22-T2C	10 Digital, 2 D/A Inputs ¹ 12 Transistor Outputs	12	3 10kHz, 32-bit	2 0-10V, 0-20mA, 4-20mA 10-bit	_	12 pnp	2	_	_	12/24VDC
V120-22-UN2	10 Digital, 2 D/A/ TC/PT100 Inputs ¹ 12 Transistor Outputs	12	2 10kHz, 32-bit	2 Thermocouple, PT100, 0-10\ 14-bit	/, 0-20mA, 4-20mA	12 pnp	0.5kHz	_	_	12/24VDC
V120-22-UA2	10 Digital, 2 D/A/TC1 Inputs 10 Transistor, 2 Analog Outputs	12	1 10kHz, 32-bit	2 Thermocouple, 0-10V, 0-20mA, 4-20mA 14-bit		10 pnp		_	2 0-10V, 4 -20mA 12-bit	24VDC
V120-22-RA22	8 Digital, 2 D/A, 2 TC/ PT100/Digital Inputs ¹ 8 Relay, 2 Analog Outputs	12	1 10kHz, 32-bit	2 0-10V, 0-20mA, 4-20mA 14-bit	2 Thermocouple, PT100	_	_	8	2 0-10V, 4 -20mA 12-bit	24VDC

Product Details

I/O Expansion	
	Local or Remote I/Os may be added via expansion port or via CANbus. Expands 256 I/Os (See I/O Expansion Modules - page 28)
Program	
Application Memory	448K (virtual) Ladder code capacity
Memory Scan Time	48μ sec per 1K of typical application
Operands	4096 coils, 2048 registers, 256 long integers (32-bit), 64 double words (32-bit unsigned), 24 floats, 192 timers (32-bit), 24 counters
Data Tables	120K dynamic RAM data (recipe parameters, datalogs, etc.), up to 256K fixed data
Operator Panel	
Туре	Graphic STN LCD
Display	Resolution: 128 x 64 pixels • Size: 2.4"
Keys	16 keys
General	
Power Supply	V120-22-R1 / R2C / T1 / T2C / UN2 : 12/24VDC • V120-22-R6C / R34 / T38 / UA2 / RA22 : 24VDC
Battery	7 years typical at 25°C, battery back-up for all memory sections and RTC
Clock	Real-time clock functions (date and time)
Environment	IP65/NEMA4X (when panel mounted)
Standard	CE, UL
Otanuaru	Many of our products are also UL Class 1 Div 2 and GOST certified - please contact Unitronics

- In some models certain inputs are adaptable via wiring and software settings, and can function as digital, analog, and in certain models as TC or PT100. Adapting requires input pins. This reduces the number of digital inputs. Pin requirements:
- Each high-speed requires 1 or 2 pins according to
- high-speed mode.
 Each analog input requires 1 pin.
- Each TC requires 2 pins per TC input
 The first PT input requires 3 pins, and two additional pins for each additional PT input.
- Example: V120-22-UA2 offers 12 digital inputs. Implementing 2 TC inputs requires 4 pins, leaving 8 pins free. Implementing 2 PT inputs uses 5 input pins.
- ² The total number of digital inputs listed includes high-speed and adaptable inputs.
- 3 The total number of digital outputs listed includes

VISION 200™

Advanced PLCs with an integrated graphic or touch operator panel. Snap in I/Os to create an All-in-One, expand up to 316 I/Os

HMI

V120

- · Up to 255 user-designed screens
- · Hundreds of images per application
- · HMI graphs & Trends
- Virtual alpha-numeric keypad (in V290 & V530)
- · Memory and communication monitoring via HMI No PC needed

PLC

- I/O options include high-speed, temperature & weight measurement
- · Auto-tune PID, up to 12 independent loops
- · Recipe programs and datalogging via Data Tables
- · Date & Time-based control

Communication

- SMS messaging
- GPRS/GSM
- · Remote Access utilities
- MODBUS protocol support
- BACnet, KNX, M-bus via 3rd-party converter
- CANbus: CANopen, UniCAN (in C models only)
- FB Protocol Utility: enables serial or TCP/IP communications with 3rd-party device; barcode readers, frequency converters, etc.
- Ports: supplied with 1 RS232, 1 RS232/RS485 and 1 CANbus; 1 port may be added for serial/Ethernet

	V230™	V280™	V290™	V530™
				Production of the second of th
Article Number	V230-13-B20B	V280-18-B20B	V290-19-B20B	V530-53-B20B
I/O Options				•
Snap-in I/O Modules	Plug these m Inputs may include Digita	nodules directly into the back of the Vision al, Analog and Temperature Measurement	unit to create a self-contained PLC wit Outputs may include Transistor, Relay	h up to 62 I/Os. or Analog (sold separately)
I/O Expansion	Local or remote I/Os r	may be added via expansion port or via CA	Nbus. Expand up to 316 I/Os (See I/O E	xpansion Modules - page 28)
Program				
Application Memory		11	ЛB	
Scan Time		30µsec per 1K of	typical application	
Operands	4096 coils, 2048 register	s, 256 long integers (32 bit), 64 double w	ords (32 bit unsigned), 24 memory flo	ats, 192 timers, 24 counters
Data Tables		120K dynamic RAM data (recipe paramet	ers, datalogs, etc.), up to 192K fixed d	ata
Operator Panel				
Туре	STN LCD		Black & White FSTN LCD	
Display Resolution & Size	128 x 64 pixels 3.2"	320 x 240 pixels (QVGA), 4.7" active area		oixels (QVGA), ctive area
Touch Screen	_		Resistive, Analog	
Keys	24 user labeled keys	27 user labeled keys	Virtual	keyboard
General				
Power Supply		12/24	4VDC	
Battery Back-up		7 years typical at 25°C, back-up for all mo	emory sections and real-time clock (R1	C)
Environment		IP65/NEMA4X (wh	en panel mounted)	
Standard	Many	CE, of our products are also UL Class 1 Div 2	UL 2 and GOST certified - please contact U	nitronics

SAMBA[™]

Full-function PLC with built-in, high resolution full-color touch screen & onboard I/O configuration. Great look, incredible price

Features:

HMI

- Display: Color touch-screen 3.5" - 320 x 240, 4.3" - 480 x 272, 7" - 800 x 480
- 24 user-designed screens and 500 images per application
- HMI graphs color-code Trends
- Built-in alarm screens
- Text String Library easy localization
- Memory and communication monitoring via HMI -No PC needed

PLC

- I/O options: Digital, Analog, including High-speed
- Auto-tune PID, 2 independent loops
- Recipe programs and data logging via Data Tables
- Date & Time-based control

Communication

- TCP/IP via Ethernet
- · Send e-mail function
- SMS messaging
- GPRS/GSM
- Remote Access utilities
- MODBUS protocol supported
- BACnet, KNX, M-bus via 3rd-party converter
- · CANbus: CANopen, UniCAN, SAE J1939, and more
- DF1 Slave
- Programming Port: RS232 for 3.5" model, USB for 4.3" & 7"
- 2 ports may be added: 1 Serial (RS232/RS485)/ Ethernet & 1 CANbus

















President of Alyan Pump Company

Samba™ models - Onboard I/Os

				Inputs ¹			Operating			
Article	Summary	Digital ²	HSC/Shaft- encoder ²	Analog	Temperature Measurement	Transistor ³	PWM/HSO ³	Relay	Analog	Voltage
SM35-J-R20 SM43-J-R20 SM70-J-R20	10 Digital, 2 D/A Inputs ⁴ , 8 Relay Outputs	12	1 30kHz, 32-bit	2 0-10V, 0-20mA, 4-20mA 10-bit	_	_	_	8	_	24VDC
SM35-J-T20 SM43-J-T20 SM70-J-T20	10 Digital, 2 D/A Inputs, 8 Transistor Outputs	12	3 30kHz, 32-bit	2 0-10V, 0-20mA, 4-20mA 10-bit	_	8 pnp	7 0.5kHz	_	_	24VDC
SM35-J-RA22 SM43-J-RA22 SM70-J-RA22	12 Digital, 1 HSC/Shaft- encoder, 2 AI , 2 PT100/TC, 8 Relay, 2 AO	12	1 30kHz, 32-bit	2 0-10V, 0-20mA, 4-20mA 12/14-bit	2 PT100/TC	_	_	8	0-10V, 4-20mA ² , 12-bit	24VDC
SM35-J-TA22 SM43-J-TA22 SM70-J-TA22	12 Digital, 1 HSC/Shaft- encoder, 2 Al, 2 PT100/TC, 8 Transistor, 2 AO	12	1 30kHz, 32-bit	2 0-10V, 0-20mA, 4-20mA 12/14-bit	2 PT100/TC	8 pnp	5 0.5kHz	_	0-10V, 4-20mA, 12-bit	24VDC

Product Details

I/O Expansion	
	Remote I/Os via CANbus
Program	
	SM35: Application Logic: 112kb • Images: 1 MB • Fonts: 512 kb
Application Memory	SM43: Application Logic: 176kb • Images: 2 MB • Fonts: 512 kb
	SM70: Application Logic: 176kb • Images: 5 MB • Fonts: 512 kb
Scan Time	15µS per 1K of typical application
Memory Operands	512 coils, 256 registers, 32 long integers (32-bit), 32 double words (32-bit unsigned), 24 floats, 32 timers (32-bit), 16 counters. Additional non-retainable operands: 64 X-bits, 32 X-integers, 16 X-long integers, 16 X-double words
Data Tables	32K dynamic RAM data (recipe parameters, datalogs, etc.), up to 16K fixed data
SD Card	_
Enhanced Features	Trends: graph any value and display on HMI • String Library: instantly switch HMI language
Operator Panel	
Type & Colors	TFT LCD • 65,536 colors • 16 bit resolution • Brightness - Adjustable via touchscreen or software
	Resolution: 320 x 240 pixels • Size: 3.5" (QVGA)
Display	Resolution: 480 x 272 pixels • Size: 4.3"
	Resolution: 800 x 480 pixels • Size: 7"
Touchscreen	Resistive, Analog
Keys	Displays virtual keyboard when the application requires data entry
General	
Power Supply	24VDC
Battery	7 years typical at 25°C, battery back-up for RTC and system data, including variable data
Clock	Real-time clock functions (date and time)
Environment	NEMA4X/IP66/IP65 (when panel mounted)
Standard	CE, UL Many of our products are also UL Class 1 Div 2 and GOST certified - please contact Unitronics

In some models certain inputs are adaptable via wiring and software settings, and can function as digital or analog. Adapting requires input pins. This reduces the number of digital inputs Pin requirements:

Each analog input requires 1 pin.
 Example: SM35-J-R20 offers 12 digital inputs. Implementing 2 analog inputs requires 2 pins, leaving 10 pins free.

- ² The total number of digital inputs listed includes high-speed and adaptable inputs.
- 3 The total number of digital outputs listed include high-speed outputs.
- 4 When selecting NPN for the digital inputs, the 2
 Analog inputs cannot be used.

C€/UL

JAZZ®

An all-in-one unit that is as affordable as a "smart relay" - full-function PLC combined with a textual HMI and keypad, with up to 40 onboard I/Os.

Meet the New Jazz 2 series Advantages:

- Faster performance 30x faster
- Double the memory
- Built-in mini-USB programming port
- Ethernet via Add-on Port
- Fully compatible with current Jazz projects

Features:

HMI

- Up to 60 user-designed screens
- Multilingual: supports over 15 languages and 20 graphic symbols

PLC

- Ladder Logic programming ensures functional flexibility
- · Functions include: interrupt, loops, math, store & compare functions
- · Date & Time-based control
- · High-speed counters & PWM outputs
- · Direct temperature inputs
- Auto-tune PID, up to 4 loops

Communication

- SMS messaging via GSM
- Remote Access utilities
- PC access via MODBUS or OPC server
- · Supports MODBUS protocol









Jazz® Classic Panel

The Unitronics PLC provided the perfect solution for our need for control. Whether it was safety, mechanical or functionality, the Jazz had it all. \blacksquare

Peter Spano, President of GTS JazzTM models - Onhoard I/Os

	Jazz''' II	iodeis - Unboard	I/US								C/UL
ſ			Inputs ¹					Outputs			
İ	Article	Summary	Digital ²	HSC/Shaft-encoder ²	Analog	Temperature Measurement	Transistor ³	PWM/HSO ³	Relay	Analog	Operating Voltage
	JZ20-R10 JZ20-J-R10	6 Digital Inputs 4 Relay Outputs	6		_	_	_	_	4	_	24VDC
	JZ20-R16 JZ20-J-R16	6 Digital, 2 D/A, 2 Analog Inputs ¹ 6 Relay Outputs	8		2 0-10V 10 or 12-bit 2 0-20mA, 4-20mA 10 or 12-bit	_	_	_	6	_	24VDC
	JZ20-J-R16HS	6 Digital, 3 3HSC/Shaft-encoder, 2 A/D, 2 Al, 6 Relay outputs	8		2 0-10V 10 or 12-bit 2 0-20mA, 4-20mA 10-bit	_	_	_	6	_	24VDC
	JZ20-R31 JZ20-J-R31	16 Digital, 2 D/A , 2 Analog Inputs ¹ 11 Relay Outputs	18		2 0-10V 10 or 12-bit 2 0-20mA, 4-20mA 10-bit	_	_	_	11		24VDC
Ī	JZ20-T10 JZ20-J-T10	6 Digital Inputs 4 Transistor Outputs	6		_	_	4 pnp	_	_	_	24VDC
	JZ20-T18 JZ20-J-T18	6 Digital, 2 D/A, 2 Analog Inputs ¹ 8 Transistor Outputs	8		2 0-10V 10-bit 2 0-20mA, 4-20mA 10-bit	_	8 pnp	_	_	_	24VDC
	JZ20-J-T20HS	6 Digital, 3 3HSC/Shaft-encoder, 2 A/D, 2 AI, 10 Transistor outputs	8		2 0-10V 10-bit	_	8 pnp	2 32kHz	_	_	24VDC
	JZ20-T40 JZ20-J-T40	16 Digital, 2 D/A, 2 Analog Inputs ¹ 20 Transistor Outputs	18		2 0-10V 10-bit 2 0-20mA, 4-20mA 10-bit	_	20 pnp	_	_	_	24VDC
	Z20-UA24 JZ20-J-UA24	9 Digital Inputs, 1 HSC, 2 A/D, 2 AI, 2 TC/PT100, 5 Relay Outputs, 2 Transistor Outputs, 2 AO	11	2 10kHz, 16-bit	2 0-20mA 4-20mA 2 0-10 VDC	2 Thermocouple, PT100	2 pnp	2	5	2 +/-10V, 4 -20mA 12-bit	24VDC
Soon to come	JZ10-11-UN20 JZ10-J-UN20	9 Digital, 2 D/A, ¹ Analog 1 TC/PT100 Inputs ¹ 5 Relay 2 Transistor Outputs	11	1 5kHz, 16-bit	2 0-10V 10-bit 1 0-20mA, 4-20mA 10-bit	1 Thermocouple, PT100	2 pnp	2	5	_	24VDC
	JZ10-11-PT15 JZ10-J-PT15	3 Digital, 3 D/A, 3 PT1000/NI1000 Inputs ¹ 3 Relay 1 Transistor Outputs	6	1 5kHz, 16-bit	3 0-10V ² 10-bit	3 PT1000/NI1000	1 pnp	1	5	_	24VDC

1)ra	duct		taila
P(0)	duct	178	IAIIS

Program	
Ladder Code Memory	JZ20: 48K • JZ10: 24K
Memory Operands	256 coils, 256 registers, 64 timers
Operator Panel	
Туре	STN LCD
Display	2 lines x 16 characters
Touchscreen	16 keys, 10 of which may be user-labeled
General	
Power Supply	24VDC
Battery	10 years typical at 25°C, battery back-up for RTC and system data, including variable data
Clock	Real-time clock functions (date and time)
Environment	NEMA4X/IP65 (when panel mounted)
Standard	CE, UL
	Many of our products are also UL Class 1 Div 2 and GOST certified - please contact Unitronics
Programming Port	JZ20: On Board Mini USB • JZ10: Article No.: JZ-PRG sold separately
Communication	
Serial	RS232/RS485 Add-on port (isolated), Article No.: JZ-RS4 sold separately
Ethernet	JZ20: Ethernet add-on port, Article No.: MJ20-ET1 sold separately JZ10: Not supported

Add-on modules and accessories

COM Port kit	Ethernet Communication Port	Program Cloner module	Keypad Slide kit	
RS232/RS485 Add-on port (isolated) Article No.: JZ-RS4	Ethernet add on port Supported by Jazz® 2 series only	Copy applications from PLC to PLC	Customize the Jazz® keypad to your application	
	Article No.: MJ20-ET1*	Article No.: MJ20-MEM1	Article No.: MJ20-JZ-SL1	2

An affordable All-in-One: a smart PLC with a textual HMI and keyboard, plus an onboard I/O configuration, expand up to 150 I/Os.

Features:

HMI

- Up to 80 user-designed screens
- Multilingual: supports over 15 languages and 20 graphic symbols
- Scroll between pre-programmed recipes/menus
- Memory and communication monitoring via HMI No PC needed

PLC

- · Shaft-encoder inputs and PWM outputs
- · Direct temperature inputs
- Auto-tune PID, up to 4 loops
- · Date & Time-based control
- Database
- Print utilities
- Full source upload

Communication

- SMS messaging via GSM
- Remote access utilities
- PC access via MODBUS or OPC server
- Supports MODBUS protocol
- CANBus (in C models only)
- · User-defined ASCII strings, enable communication with external devices
- RS232/RS485 built-in port



M91





M91™ models - Onboard I/Os

					,						
				Inputs ¹			Operating				
Article	Summary	Digital ²	HSC/Shaft-encoder ² Analog		Temperature Measurement	Transistor ³	PWM/HSO ³	Relay	Analog	Voltage	
M91-2-R1	10 Digital, 1 Analog Inputs 6 Relay Outputs	10	3 10kHz, 32-bit	1 0-10V, 0-20mA, 4-20mA 10-bit	_	_	_	6	_	12/24VDC	
M91-2-R2C	10 Digital, 2 Analog Inputs 6 Relay Outputs	10	3 10kHz, 32-bit	2 0-10V, 0-20mA, 4-20mA 10-bit	_	_	_	6	_	12/24VDC	
M91-2-R6C	6 Digital, 6 Analog Inputs 6 Relay Outputs	6	1 10kHz, 32-bit 2 0-10V, 0-20mA, 4-20mA 4 0-20mA, 4-20mA 10-bit		_	_	_	6	_	24VDC	
M91-2-R34	20 Digital, 2 D/A Inputs ¹ 12 Relay Outputs	22	3 10kHz, 32-bit	2 0-10V, 0-20mA, 4-20mA 10-bit	_	_	_	12	_	24VDC	
M91-2-T1	12 Digital Inputs 12 Transistor Outputs	12	2 10kHz, 32-bit	_	_	12 pnp	2	_	_	12/24VDC	
M91-2-T38	22 Digital Inputs 16 Transistor Outputs	22	2 10kHz, 32-bit	_	_	16 pnp		_	_	24VDC	
M91-2-T2C	10 Digital, 2 D/A Inputs ¹ 12 Transistor Outputs	12	3 10kHz, 32-bit	2 0-10V, 0-20mA, 4-20mA 10-bit	_	12 pnp		1	_	_	12/24VDC
M91-2-UN2	10 Digital, 2 D/A/ PT100/TC Inputs ¹ 12 Transistor Outputs	12	2 10kHz, 32-bit	2 Thermocouple, PT100, 0-10V, 0-20mA, 4-20mA 14-bit		12 pnp	0.5kHz	_	_	12/24VDC	
M91-2-UA2	10 Digital, 2 D/A/TC Inputs ¹ 10 Transistor, 2 Analog Outputs	12	1 10kHz, 32-bit	Thermocouple, 0-10\ 14-b	10 pnp		_	2 0-10V, 4 -20mA 12-bit	24VDC		
M91-2-RA22	8 Digital, 2 D/A, 2 PT100/ TC/Digital Inputs ¹ 8 Relay, 2 Analog Outputs	12	1 10kHz, 32-bit	2 0-10V, 0-20mA, 4-20mA 14-bit	2 Thermocouple, PT100	_	_	8	2 0-10V, 4 -20mA 12-bit	24VDC	

Product Details

I/O Expansion	
	I/Os may be added via expansion port. expands 150 I/Os
Program	
Application Memory	36K (virtual) Ladder code capacity
Memory Operands	256 coils, 256 registers, 64 timers
Database	1024 integers, (indirect access)
Operator Panel	
Туре	STN LCD
Display Size	2 lines x 16 characters
Keys	15 keys
General	
Power Supply	M91-2-R1 / R2C / T1 / T2C / UN2 : 12/24VDC • M91-2-R6C / R34 / T38 / UA2 / RA22 : 24VDC
Battery	7 years typical at 25°C, battery back-up for all memory sections and RTC
Clock (RTC)	Real-time clock functions (date and time)
Environment	IP65/NEMA4X (when panel mounted)
Standard	CE, UL Many of our products are also UL Class 1 Div 2 and GOST certified - please contact Unitronics

Example: V91-2-UA2 offers 12 digital inputs. Implementing 2 T

² The total number of digital inputs listed includes high-speed and adaptable input

I/O Expansion Modules

Expand your system with local or remote I/O expansion modules.

Vision series support both local & remote I/O modules. M91 supports local modules only.

				Inputs			Outputs					
	Expansion Modules Article	Digital ⁵	HSC⁵	Analog	Temperature Measurement	Weight Measurement	Transistor ⁶	PWM/HSO ⁶	Relay	Analog	Operating Voltage	
	10-D18-T08		1 5kHz 16-bit	_	_	_	8 pnp	_	_	_	24VDC 9	
	IO-DI8-R04	8 pnp/npn	1 5kHz 16-bit	_	_	_	_	_	4	_	24VDC 9	
	IO-DI8-R08 pn		1 5kHz 16-bit	_	_	_	_	_	8	_	24VDC 9	
Digital	EX90-DI8-R08 ³	8 pnp	1 5kHz 16-bit	_	_	_	_	_	8	_	24VDC	
	IO-DI16	16 pnp/npn	1 5kHz 16-bit	_	_	_	_	_	_	_	24VDC ⁹	
	IO-T016	_	_	_	_	_	16 pnp	_	_	_	24VDC	
	I0-R08	_	_	_	_	_	_	_	8	_	24VDC 9	
İ	IO-R016	_	_	_	_	_	_	_	16	-	24VDC 9	
	IO-DI8ACH	8 AC	_	_	_	_	_	_	_	_	110/220 VAC	
	IO-AI4-AO2	_	_	4 0-10V, 0-20mA, 4-20mA 12-bit	_	_	_	_	_	2 ±10V 12-bit+sign, 0-20mA, 4-20mA 12-bit	24VDC	
	IO-PT400	_	_	_	4 PT100/NI100/NI120	_	_	_	_	_	Not relevant	
	IO-PT4K	_	_	_	4 PT1000/NI1000	_	_	_	_	_	Not relevant	
Analog, Temperature and	10-A06X	_	_	_	_		_	_	_	6 (Isolated) 0-10V, 0-20mA, 4-20mA 12-bit	24VDC	
Weight/Strain Measure- ments	10-LC1	1 pnp	_	_	_	1 Loadcell / Strain gauge	2 pnp	_	_	_	24VDC	
	10-LC3	1 pnp	_	_	_	3 Loadcell / Strain gauge	2 pnp	_	_	_	24VDC	
	IO-ATC8	_	_	Thermocouple, 0-10V,		_	_	_	_	_	Not relevant	
	IO-AI8		_	8 0-10V, 0-20mA, 4-20mA 14-bit	_	_	_	_	_	_	Not relevant	
	IO-D16A3-R016	16 pnp/npn	2 30kHz 16/32-bit ⁸	3 0-20mA, 4-20mA 10-bit	_	_	_	_	16	_	24VDC	
XL Digital/	IO-D16A3-T016	16 pnp/npn	1 30kHz 16/32-bit ⁸	3 0-20mA, 4-20mA 10-bit	_	_	15 pnp, 1 pnp/npn	npn 50kHz	None	_	24VDC	
Analog	EX-D16A3-R08 ⁷	16 pnp/npn	2 30kHz 16/32-bit ⁸	3 0-20mA, 4-20mA 10-bit	_	_	None	None	8	_	24VDC	
	EX-D16A3-T016 ⁷	16 pnp/npn	1 30kHz 16/32-bit ⁸	3 0-20mA, 4-20mA 10-bit	_	_	15 pnp 1 pnp/npn	1 pnp 0.5kHz npn 50kHz	None	_	24VDC	
High-speed Remote I/O Module	EXF-RC15 ^{2,4}	9 pnp/npn	3 200kHz 32-bit	_	_	_	4 npn	4 (up to 3 PTO)	2	_	24VDC	

I/O Expansion Module Adapters

	Article	Description
I/O Expansion Module	EX-A2X ¹	Local I/O module adapter, Galvanic isolation. Up to 8 modules may be Connected to a single PLC ¹ Supports both 12/24 VDC
Adapters	EX-RC1 ^{1,4}	Remote I/O module adapter, via CANbus. Multiple adapters may be connected to a single PLC, with up to 8 modules to each adapter ¹ . Supports both 12/24 VDC.

- 1. Number of supported I/Os & I/O modules varies according to module.

- 1. Number of supported I/Os & I/O modules varies according to module.
 2. The EXF-RC15 functions as a node in a Vision UniCAN network and connects to the Vision controller via CANbus and programmed in VisiLogic.

 The EXF-RC15 cannot be extended as regular I/O unit.

 High-speed inputs are configurable as either high-speed counter (HSC) or shaft-encoder.

 3. The EX90 is housed in an open casing. Only one EX90 can be connected per PLC, as a single expansion module; Expansion adapter not required.

 4. Supported by Vision series. Not supported by M91 series.
- F. Supported by Vision Series: Not apported by Work Series.

 The total number of digital inputs listed includes high-speed inputs.

 Example: the IO-D16A3-T016 offers a total of 16 pnp/npn inputs. You can configure I4 as a HSC and I5 as a Counter reset; this reduces the available number of digital inputs to 14.
- a HSC and is as a Counter reset; this reduces the available number of digital inputs to 14.

 6. The total number of digital outputs listed includes high-speed outputs.

 Example: the IO-D16A3-T016 offers a total of 16 transistor outputs. You can configure 1 to High-speed output, reducing the number of available digital outputs to 15.

 7. Functions as local adapter. Can support up to 7 I/O modules.
- 8. 16-bit or 32-bit, depending on the PLC.
- 9. Also available as 12VDC contact us for part number

Snap-in I/O Modules



Plug a Snap-in module directly into the back of a Vision PLC. Compatible with all V200, V500, V1040 and V1210 Vision series models.

			Inputs			Ou	tputs		0
Sanp-in I/O Article	Digital (isolated) ¹	HSC/Shaft- encoder ¹	Analog	Temperature Measurement	Transistor (isolated) ²	PWM/HSO ²	Relay	Analog	Operating Voltage
V200-18-E1B	16 pnp/npn	2 10kHz 32-bit	3 0-10 V, 0-20mA, 4-20mA 10-bit	_	4 pnp/npn	2 pnp 0.5kHz npn 50kHz	10	_	24VDC
V200-18-E2B	16 pnp/npn	2 10kHz 32-bit	2 0-10 V, 0-20mA, 4-20mA 10-bit	_	4 pnp/npn	2 pnp 0.5kHz npn 50kHz	10	2 0-10 V,0-20mA,4-20mA 12-bit	24VDC
V200-18-E3XB	18 pnp/npn	2 10kHz 32-bit	4 (Isolated) Thermocouple, PT100, 0-10V, 0 14-bit	0-20mA, 4-20mA	2 pnp/npn	2 pnp 0.5kHz npn 50kHz	15	4 (Isolated) 0-10 V, 4-20mA 12-bit	24VDC
V200-18-E4XB	18 pnp/npn	2 10kHz 32-bit	4 (Isolated) Thermocouple, PT100, 0-10V, 0 14-bit)-20mA, 4-20mA	15 pnp 2 npn/pnp	2 pnp 0.5kHz npn 50kHz	_	4 (Isolated) 0-10 V, 4-20mA 12-bit	24VDC
V200-18-E5B	18 pnp/npn	2 10kHz 32-bit	3 0-10 V,0-20mA, 4-20mA 10-bit	_	15 pnp 2 npn/pnp	2 pnp 0.5kHz npn 50kHz	_	_	24VDC
V200-18-E6B	18 pnp/npn	2 10kHz 32-bit	2 Thermocouple, PT100, 0-10V, 0-20mA, 4-20mA 14-bit 3 0-10V, 0-20mA, 4-20mA 10-bit		2 pnp/npn	2 pnp 0.5kHz npn 50kHz	15	2 (Isolated) 0-10 V, 4-20mA 12-bit	24VDC
V200-18-E46B	18 pnp/npn	2 10kHz 32-bit	6 0-10 V,0-20mA,4-20mA 14-bit 3 0-10 V,0-20mA,4-20mA 10-bit	_	2 pnp/npn	2 pnp 0.5kHz npn 100kHz	15	2 (Isolated) 0-10 V, 4-20mA 12-bit	24VDC
V200-18-E62B ³	30 pnp/npn	2 10kHz 32-bit	2 0-10 V,0-20mA,4-20mA 10-bit	_	28 pnp 2 npn/pnp	2 pnp 0.5kHz npn 100kHz	_	_	24VDC

Additional COM Modules

Enhance Vision's communication capabilities¹

Vision Model	Ethernet	R\$232/R\$485	Isolated RS232/RS485	CANbus	Profibus						
SAMBA	V100-17-ET2	V100-17-RS4	V100-17-RS4X	V100-17-CAN	_						
V130, V350, V430	V100-17-ET2, V100-S-ET2 ²	V100-17-RS4	V100-17-RS4X	V100-17-CAN, V100-S-CAN ²	V100-17-PB1						
V200,V500, V1040,V1210 ¹	V200-19-ET2	V200-19-RS4	V200-19-RS4-X	Included	_						
V700	Included	V100-17-RS4	V100-17-RS4X	V100-17-CAN	V100-17-PB1						

. V200/V500/V1040/V1210: 1 optional port for serial or Ethernet, V130/V350: 1 optional port for serial or Ethernet & 1 optional port for CANbus/ Profibus.

DIN-rail Power Supplies

UAP-24V24W	UAP-24V60W	UAP-24V96W
24W 24V 1A	60W 24V 2.5A	96W 24V 4A



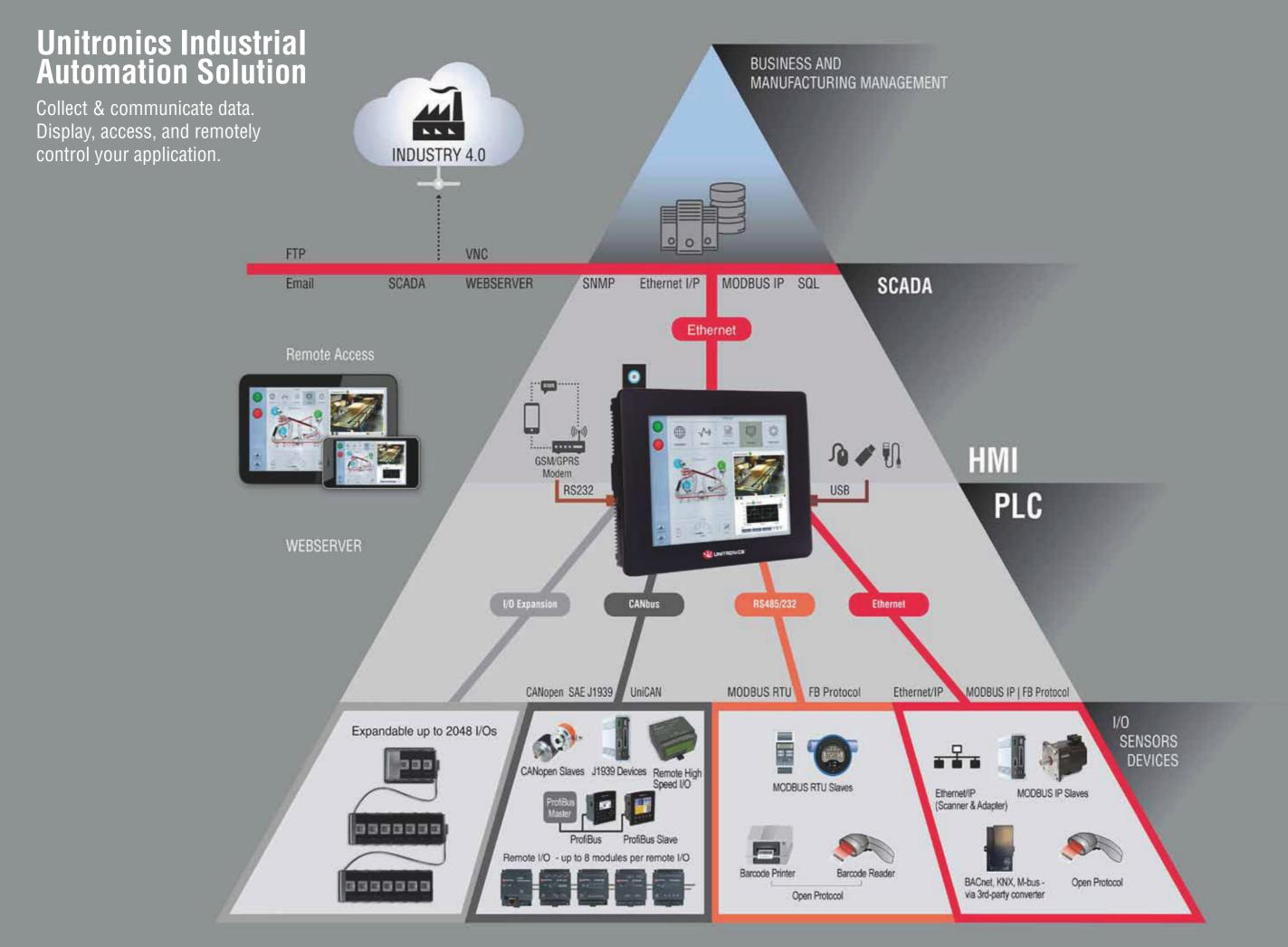
GSM

١.	The	total	number	of	dig	ital	inputs	listed	linc	ludes	high	-speed	inp	uts.	

2. The total number of digital outputs listed includes high-speed outputs

3. Not yet UL certified





The information in this document reflects products at the date of printing. Unitronics reserves the right, subject to all applicable laws, at any time, at its sole discretion, and without notice, to discontinue or change the features, designs, materials and other specifications of its products, and to either permanently or temporarily withdraw any of the forgoing from the market. All information in this document is provided "as is" without warranty of any kind, either expressed or implied, including but not limited to any implied warranties of merchantability, fitness for a particular purpose or non-infringement.

Unitronics assumes no responsibility for errors or omissions in the information presented in this document. In no event shall Unitronics be liable for any special, incidental, indirect or consequential damages of any kind, or any damages what so ever arising out of or in connection with the use or performance of this information. The trade names, trademarks, logos and service marks presented in this document, including their design, are the property of Unitronics (1989) (R"G) Ltd. or other third parties and you are not permitted to use them without the prior writter consent of Unitronics or such third party as may own them.



Argentina:

Tel: 11 457 41 555, Fax: 11 457 42 400 servicioalcliente@aea.com.ar. www.aea.com.ar



Australia: Local Australian distributors: contact Unitronics Ltd. Tel (Israel): +972 3 977 88 94, Fax: +972 3 977 88 77 Global.sales@unitronics.com, www.unitronics.com



Schmachtl GmbH Tel: 0732/7646-0, Fax: 0732/7-646-704 office@schmachtl.at, www.schmachtl.at



Belarus: Klinkmann Belarus Tel: 17 2000876, Fax:17 2272082 minsk@klinkmann.com, www.klinkmann.com



Belgium: Isotron Systems BVBA Tel: 034 507 045, Fax: 034 507 046 info@isotron.eu, www.isotron.eu



Bosnia and Herzegovina: Tel: 381 11 30 18 326, Fax: 381 11 31 31 057 damir.vecerka@tipteh.rs, www.tipteh.rs



Brazil DAKOL Instrumentos e Sistemas Ltda. Tel: (11) 3231 4544. Fax: (11) 3231 4544 vendas@dakol.com.br, www.dakol.com.br



Tel: 2 942 4754, Fax: 2 942 4762 engineering@semo.bg, www.semo.bg



Unitronics, Inc. Toll free: 866 666 6033 Tel: 617 657 6596, Fax: 617 657 6598 usa.sales@unitronics.com, www.unitronics.com



Chile: Schädler Sick SpA Tel: (2) 274 7430, Fax: (2) 204 9338 info@schadler.com, www.schadler.com

Canada:





Tel: 1-519 0967, Fax: 1-519 0967 Ext. 101 info@colsein.com.co, www.colsein.com.co



Croatia: Tipteh d.o.o. (Slovenia) Tel: 013 816 574, Fax: 013 816 577 tipteh@tipteh.hr. www.tipteh.si



Cyprus: Anaxagoras Pneumatics Ltd. Tel: 022 442 200, Fax: 022 495 953 sales@anaxagoras.eu, www.anaxagoras.eu



Czech Republic: Schmachtl CZ, spol. s r.o Tel: 244 001 559, Fax: 244 910 700 unitronics@schmachtl.cz, www.schmachtl.cz



Denmark: Desim Elektronik ApS Tel: 70 22 00 66, Fax: 70 22 22 20 desim@desim.dk, www.desim.dk



Ecuador: Local Ecuadorian distributors: contact Unitronics Ltd. Tel (Israel): +972 3 9778893 / 5, Fax: +972 3 9778877 Global.sales@unitronics.com, www.unitronics.com



Klinkmann Festi AS Tel: 6 684 500, Fax: 6 684 501 info@klinkmann.ee, www.klinkmann.com



Finland: (linkmann Automation O Tel: 9 540 49 40. Fax: 9 541 35 41 automation@klinkmann.fi, www.klinkmann.com



France: vstems Tel: 016 092 4171, Fax: 016 928 4193 info@pl-systems.fr, www.pl-systems.fr



Germany: Spectra GmbH & Co. KG. Tel: 0 71 21/ 143 21-0, Fax: 0 71 21/ 143 21-90 spectra@spectra.de, www.spectra.de



Tel: 210-4014000, Fax: 210-4001652 info@mas.gr, www.mas.gr



Hong Kong: Automate Control Engineering Ltd. Tel: 02 342 72 76, Fax: 02 342 72 29 ace@automate.corp.com.hk, www.automate-ace.com



Honduras: Electrical Dealer Tel: 558 1400. Fax: 557 9709 info@electrical-dealer.com, www.electrical-dealer.com



Hungary: Kvalix Automatika Kft. Tel: 1 272 2242, Fax: 1 272 2244 info@kvalix.hu, www.kvalix.hu



Iceland: Samey ehf Tel: 510 5200 , Fax: 510 5200 Sala@samey.is, www.samey.is



Ireland:

Kazakhstan:

India: Tel: 020-243 937 55, Fax: 020 243 937 56 sales@rajdeep.in / info@rajdeep.in, www.rajdeep.in



UMAC Systems Ltd. Tel (Israel): +353 1 9055835 sales@umacsystems.com, www.umacsystems.com



Israel: Zivan – RDT System & Controls Tel: 04 872 98 22, Fax: 04 872 66 27 info@zivan.co.il. www.zivan.co.il



Italy: TELESTAR s.r.l. Tel: +39 0321 966 768, Fax: +39 0321 996 281



Klinkmann Kazakhstan Tel: +7 (777) 999 48 25, Fax: : +7 (777) 152 51 54 sales@klinkmann.kz



Latvia: Klinkmann Lat Ltd. Tel: 6738 16 17, Fax: 6738 24 51 klinkmann@klinkmann.lv. www.klinkman.com Lithuania:



UAB Klinkmann Lit Tel: 5 216 1646, Fax: 5 216 2641 post@klinkmann.lt, www.klinkmann.com



Macedonia: Tipteh d.o.o Skopje Tel: 070 399 474, Fax: 023 174 197 tipteh@on.net.mk, www.tipteh.si



Malaysia: Yewtech SDN BHD Tel: (60) 16 876 1575, Fax: (60) 7 862 8457 sales@yewtech.com, www.yewtech.com



Malta: RAYAIR Automation Limited Tel: 2 16 724 97, Fax: 21 8 051 81 Info@rayair-automation.com sales@rayair-automation.com, www.rayair-automation.com



Mexico: Sistemas de Control Autec, S.A. de C.V. Tel: 55 527 885 19, Fax: 55 527 885 32 soporte@scautec.com, www.scautec.com



The Netherlands: Isotron Systems BV Tel: 073 639 1639, Fax: 073 639 1699 info@isotron.nl, www.isotron.nl



New Zealand: EMC Industrial Group Ltd. Tel: 9 415 5110, Fax: 9 415 51 15



sales@emc.co.nz, www.emc.co.nz



Nigeria: Technosuite Limited Tel: 1 804 0237, Fax: 1 271 6985 enquiries@technosuiteltd.com, www.technosuiteltd.com



Norway: Tormatic as Tel: 33 16 50 20, Fax: 33 16 50 45 info@tormatic.no, www.tormatic.no



FPI I SAC Tel: 330 1595, Fax: 431 1492 info@epli.com.pe, www.epli.com.pe



Philippines: Cosine Industries INC Tel: 632-367-0025 to 28, Fax: 2 412 73 21 jbco@cosine.com.ph, sales@cosine.com.ph www.cosine.net.ph Poland:



Elmark Automatyka Sp. zo.o Tel: 22 541 84 60, Fax: 22 541 84 61 elmark@elmark.com.pl, www.elmark.com.pl



Portugal: Tecnilab Portugal, SA Tel: 21 722 08 70, Fax: 21 726 45 50 geral@tecnilab.pt, www.tecnilab.pt



Romania:

tors: contact Unitronics Ltd Local Romanian distribut Tel (Israel): +972 3 9778893 / 5, Fax: +972 3 9778877 Global.sales@unitronics.com, www.unitronics.com



Russia: ZAO Klinkmann Spb St. Petersburg
Tel: 812 327 37 52/26, Fax: 812 327 37 53 klinkmann@Klinkmann.spb.ru, www.klinkmann.com

Tel: 495 641 1616, Fax: 495 641 3434 moscow@klinkmann.spb.ru, www.klinkman.com Yekaterinburg branch Tel: 343 287 19 19, Fax: 343 287 19 19 yekaterinburg@klinkmann.spb.ru, www.klinkman.com

Samara branch Tel: 846 273 95 85, Fax: 846 273 95 85 samara@klinkmann.spb.ru, www.klinkman.com



Tipteh d.o.o. Beograd Tel: 381 11 30 18 326, Fax: 381 11 31 31 057 damir.vecerka@tipteh.rs, www.tipteh.rs



Singapore: YT AUTOMATION SINGAPORE PTE LTD Tel: 66840702, Fax: 66840703 ytautomation@singnet.com.sg, www.ytautomation.com



Slovakia: SDAsro Tel: 48 472 34 11, Fax: 48 472 34 69 sekretariat@s-d-a.sk, www.s-d-a.sk



Slovenia: Tel: 012 005 150, Fax: 012 005 151 info@tipteh.si, www.tipteh.si



South Africa: n Automation Tel: 011 826 7365, Fax: 011 826 7361 info@visionautomation.co.za, www.unitronics.co.za



Spain: Tel: 93 846 4801, Fax: 93 849 1394 info@side.es, www.side-automatizacion.com



Sweden: SensorGruppen AB Tel: 040 933030 and Fax: 040 933010 info@sensorgruppen.se, www.sensorgruppen.se



Switzerland: COMAT AG Industrielle Elektronik Tel: (0) 31 838 55 77, Fax: (0) 31 838 55 99 info@comat.ch, www.comat.ch



Taiwan: MARK Automation Tek. Inc Tel: 02-25117669, Fax: 02-29568289 marktech@ms31.hinet.net. www.marktech.com.tw



Thailand: Themtech Company Ltd.
Tel: (2) 693 66 29, Fax: (2) 693-66 30

Klinkmann Ukraine LLC



sales@themtech.co.th, www.themtech.co.th Turkey: YORUM OTOMASYON MALZEMELERI SAN. VE TIC. A.S



Tel: 216 364 69 69 , Fax: 216 364 69 75 yorum@yorum-automation.com, www.yorum-automation.com Ukraine:



Tel: 44 495 33 40. Fax: 44 495 33 41 klinkmann.kiev@klinkmann.kiev.ua, www.klinkmann.com



United Kingdom: Local UK distributors: contact Unitronics Ltd. Tel: +44 800 2061017 (toll free number) Global.sales@unitronics.com, www.unitronics.com



USA: Unitronics Inc. Toll free: 866 666 6033 Tel: 617 657 6596, Fax: 617 657 6598 usa.sales@unitronics.com, www.unitronics.com



Venezuela and Panama: Tel: :507 6275 0055, Fax: 0212 951 2521 Venezuela: +58-212-720 7805, Panamá: +507-838 5558 ventas@intrave.com, www.intrave.com, panama@intrave.com



Vietnam Tel: 8 3517 0401 Ext:17, Fax: 8 3517 0403 sales.ans@ansvietnam.com, www.ansvietnam.com

